Clutch-Operated FlexShade® Slim NEXD

Heavy-duty, clutch-operated window shade with slim hardware profile and cassette option

SUBMITTAL TECHNICAL INFO

Please check all appropriate selections and attach room sch	nedule with verified dimensions.
Fabric Series:	
Color Name / Number:	
Openness Factor:	
	WE ATTACHMENT
Select Hardware:	ROLLER WITH SPLINE ATTACHMENT
 Endcaps Only Wall Mount Ceiling Mount Endcaps with Fascia Wall Mount Cassette Headbox with Fascia Wall Mount Ceiling Mount 	ELIPTICAL ELIPTICAL HEM BAR ELIPTICAL
Select Clutch Location: (As seen from INSIDE the room facing the window. Also indicate on room schedule.)	Select Fabric Attachment:
□ Right (standard)	Spline Attachment (standard)
□ Left	 LSE Adhesive (Available upon request for a price deduction.)
Select Clutch Color:	Select Optional Side Channels for Light Gap Reduction:
 White (standard) Black 	(May not be compatible with all types of installations)
	□ Aluminum "L" Angle □ Vinyl "L" Angle
Select Bead Chain Type:	 Aluminum "U" Channel Channel Liners Aluminum "H" Channel
Steel Chain Stainless Steel □ Black Steel □ White Steel (standard)	Select Hardware Finish:
Polyester Chain	Clear Anodized (standard)
□ Black □ Bronze □ White □ Ivorv □ Grev	Black Bronze White Ivory
Select Cord Tension Device:	Select Hem Bar Style:
'P'-Clip Cord Tension Device (standard)	Closed Pocket - 1" (25mm) Elliptical Slat (standard)
Spring-Loaded Chain Tension Device	Open Pocket - 1" (25mm) Elliptical Slat
(Optional, but required for ANSI/WCMA A100.1 Compliance)	Small Rectangular Exposed Hem Bar - 7%" x 5%" (22mm x 8mm)
	 Large Rectangular Exposed Hem Bar - 1 ½" x 5%" (38mm x 8mm) Round Exposed Hem Bar - 34" (19mm) diameter
Child Safety Information	Available Sizes:

ANSI/WCMA A100.1-2018 standard (developed by the Window Coverings Manufacturer's Association and the Consumer Product Safety Commission) was established on December 15, 2018, to eliminate strangulation hazards for small children from hanging cords and chain loops.

When dealers specify that custom shades comply with ANSI/WCMA A100.1-2018, Draper® provides a pre-installed Spring-Loaded Chain Tension Device (shown at right) for clutch-operated units. When properly installed, tension device prevents creation of a hazardous loop by maintaining tension on bead chain. If not installed properly, shade is partially inoperable.

For more information, please see ANSI/WCMA A100.1-2018 compliance page: www.draperinc.com/windowshades/wcmacompliance.aspx



Draper, Inc. | 411 S. Pearl St. Spiceland, IN 47385 draperinc.com | 765.987.7999 | 800.238.7999 © 2020 All Rights Reserved | **FORM: FlexShade_NEXD_SLIM_CASSETTE_Sub20** WIDTH: 2' 3' 4' 5' 6' 7' 8' 9' 10' 2' 3' 4' 5' HEIGHT 6' 7' 8' 9' 10' Please Note: See the submittal document for NEXD FlexShade®

with small/large hardware if size needed is not shown here.

PROJECT:

ARCHITECT:______
CONTRACTOR:______
SUPPLIER: ______
DATE: ______ REVISED: _____

Clutch-Operated FlexShade Slim NEXD

 $(\bigcirc$

Specifications

EQUIPMENT

NEXD CLUTCH OPERATOR: Delrin® POM thermoplastic with swedged .354" (9 mm) primary steel post with rotational bearing ensures smooth and quiet operation. Overrunning design. Positive mechanical engagement of drive mechanism to tube. White (standard) or black color options. Stainless steel bead chain (standard). Also available in ivory, grey, black, white, and brown polyester.

ROLLERS: Extruded aluminum 11/4" (32mm) and 1%6" (40mm) diameter roller tube as appropriate for shade.

COMPONENTS

ENDCAPS: 1018 steel stamping. 3" W x 3%6" H (76mm x 81mm). Installs to face, ceiling, or jamb. Field convertible between wall left, wall right or ceiling mount. Idler endcaps to have levelling adjustment.

ENDCAP COVERS: Plastic covers push into endcaps for positive engagement. Available in ivory, bronze, black, silver, or white to match fascia.

HEM BAR: CLOSED POCKET ELLIPTICAL SLAT: 1" (25mm) aluminum elliptical slat inside of a 1%" (41mm) pocket with heat sealed ends. OPEN POCKET ELLIPTICAL SLAT: 1' aluminum elliptical slat with plastic ends inside of a 1[%] (41mm) pocket. FLAT EXPOSED HÉM BAR: SMALL: %" x [%] (22mm x 8mm) and LARGE: 1¹/₂" x [%] (38 x 8mm) aluminum rectangular hem bar with plastic endcaps. Powder coated in black, bronze, ivory, white, or clear anodized.

FABRIC ATTACHMENT: Spline fabric attachment (standard) allows removal of fabric panel without removal of roller assembly LSE adhesive fabric attachment available upon request.

FASCIA: Optional L-shaped cover of 6063-T5 extruded aluminum. Fascia snaps into place using no exposed fasteners. Clear anodized finish (standard) or available in ivory, bronze, black, or white powder coat.

CASSETTE HEADBOX: Standard consists of fascia and two interlocking extrusions that form a back/top cover. Suitable for pocket installation. SIZE: 31/2" H x 33/8" W (89 x 86mm Clear anodized finish (standard) or available in ivory, bronze, black, or white powder coat.

CASSETTE EXTRUSION: Extruded aluminum. 2%" x 1/4" (73 x 6mm). Assembly attached to endcaps by fasteners concealed by endcap covers.

CASSETTE MOUNTING BRACKETS: Spring loaded zinc die-cast and plastic.

LIGHT GAP REDUCTION HARDWARE: Extruded Aluminum. Accepts edges of fabric,

prevents light gaps. Interior of channel provides for use of flat head screws. "L" ANGLE: ¾" x 1" x 12'3" (1.9 x 2.5 x 373cm); 1" x 2¾" x 16' (2.5 x 7 x 488cm) or cut to length. "U" CHANNEL: 1" x 2½" x 16' (2.5 x 6.4 x 488cm) or cut to length.

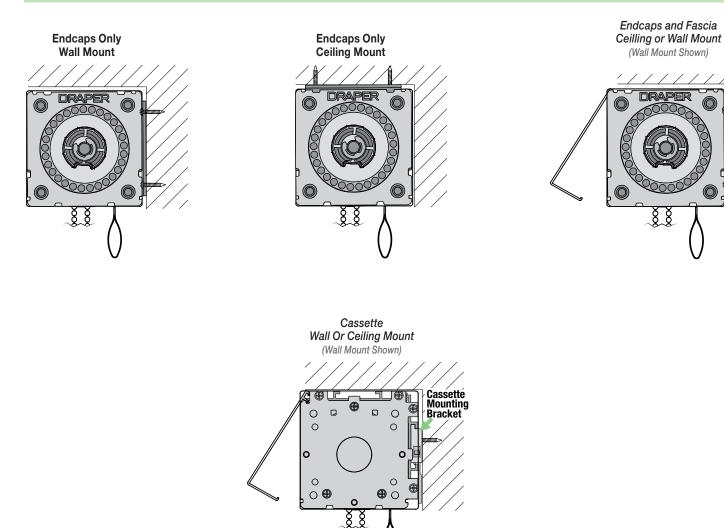
"H" CHANNEL: 1" x 5" x 16' (2.5 x 12.7 x 488cm) or cut to length.

DOWNLOADABLE 3-PART SPECIFICATIONS: available at www.draperinc.com.

Please note: Dimensions of rollers, operators, and hardware at manufacturer's discretion.

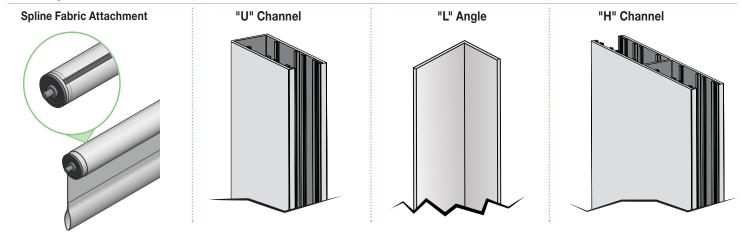
Mounting Hardware Selections

Please Note: Brackets and endcaps have the only attachment points for mounting a manual FlexShade. Optional fascia and headbox have a thickness of 1/4" (1.6mm).

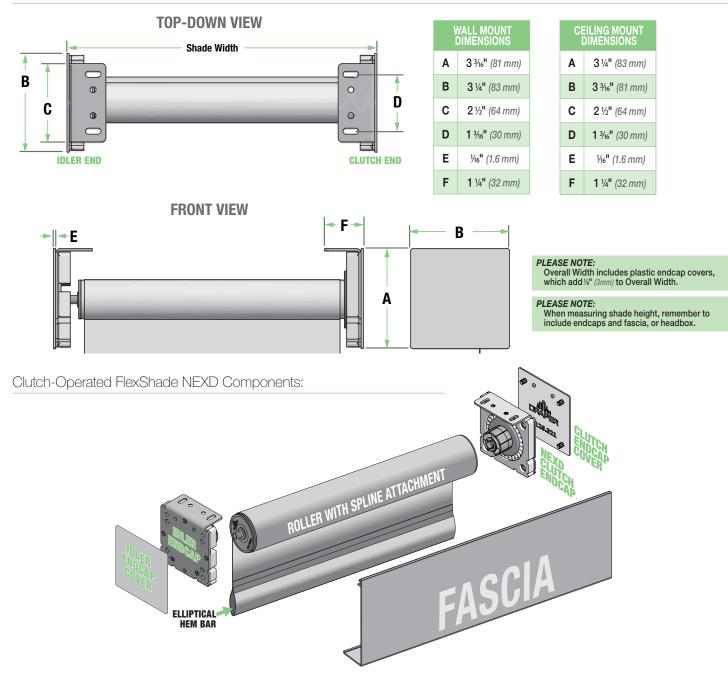


Clutch-Operated FlexShade Slim NEXD



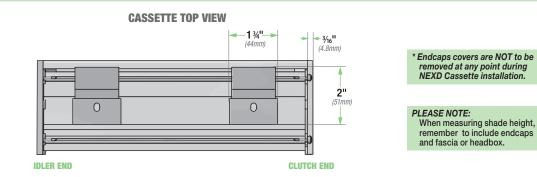


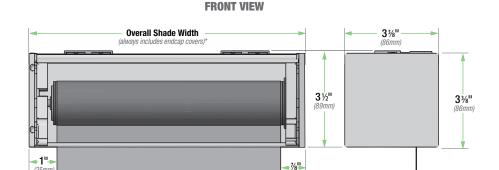
Clutch-Operated FlexShade NEXD Dimensions:



Clutch-Operated FlexShade Slim NEXD

Clutch-Operated FlexShade NEXD Cassette Dimensions:





Fabric Width

(22mm

3" (76mm) NEXD Cassette Components

(25m)

