Manual, clutch-operated window shade with smooth, quiet operation, and independent control

Please check all appropriate selections and attach room schedule with verified dimensions.

FLEXSHADE CLN		
Fabric Series:		Select Hem Bar Style
Color Name / Number:		Closed Pocket - 1" (25mm) Elliptical Slat (standard)
Openness Factor:		 Open Pocket Elliptical Slat Small Flat Exposed Hem Bar 3%" (21mm) Tube
Please see <u>Fabric Options</u> on the Draper [®] website for fabric colors and specifications.		 Round Exposed Hem Bar Interior Cable Guide Hem Bar %" (16mm) Tube None
Select Clutch Location		Select Hardware
As seen from INSIDE the room facing the windown schedule.	ow. Also indicate on room	 Universal Brackets Endcaps Only: Standard Leveling Bracket Endcaps with Fascia: Standard Leveling Bracket Headbox
Select Clutch Color White (standard) Black (optional) Optional Spring Assist		 Ceiling / Wall (Surface Headbox) Pocket Style Type "D" Pocket with Tile Lip (white only; not compatible with 3" [76mm] roller) Custom Headbox (contact Draper)
 Spring Assist per manufacturer's standards (as required based on fabric weight) Spring Assist on all units (minimum shade with a spring Assist as indicated on room schedu 		 Wall Clip With Ceiling Tile Lip With Ceiling Tile Lip Closure Panel for Type "D" Pocket or Wall Clip 1½" (38mm) (recommended) 3" (76mm) 5" (127mm)
Select Bead Chain Type:		Select Optional Side Channels for Light Gap Reduction: (May not be compatible with all types of installations)
White Steel	Black Steel	Aluminum "L" Angle Ivinyl "L" Angle Aluminum "U" Channel Channel Liners Aluminum "H" Channel
Polyester Chain Black Bronze Ivory Grey	□ White	Select Hardware Finish (Does not apply to Type "D" Headbox)
Select Fabric Orientation:		Clear Anodized (standard) Ivory Black Bronze White Custom (contact Draper)
Regular Roll (from BACK of roller - standard)	Reverse Roll (from FRONT of roller)	Available Sizes: WIDTH: 2' 3' 4' 5' 6' 7' 8' 9' 10' 11' 12' 13' 14'



Child Safety Information

To comply with Child Safety Standard ANSI/WCMA A100.1-2022, this product ships with a tensioning device attached to the bead chain. Incorrect installation partially disables the product. When properly fastened to mounting surface, the pre-installed Tensioned Hold Down device for clutch-operated units prevents creation of a hazardous loop by maintaining tension on the bead chain.



Scan for more information, including short videos on correctly installing the tensioning device, or go to draperinc.com/ windowshades/childsafety.



Draper, Inc. | 411 S. Pearl St. Spiceland, IN 47385 draperinc.com | 765.987.7999 | 800.238.7999 © 2024 All Rights Reserved | FORM: FS_CL_Sub24

PROJECT: ARCHITECT: CONTRACTOR:

* Sizes requiring large endcaps/brackets will vary according to fabric.

Large endcaps/brackets may be required.

Small endcaps/brackets

SUPPLIER:

DATE:

3' 4' 5' 6' 7' HEIGHT

8' 9'

10'

11'

12'

13'

14'

REVISED:

JBMIT

TECHNICAL INFO

Specifications

EQUIPMENT

- BEAD CHAIN CLUTCH OPERATOR: DuPont[™] Zytel[®] nylon resin (glass fiber reinforced), black or white. 20 lb (9.1kg) standard. 24 lb (10.9kg) as necessary. Bi-directional for mounting at either end of roller. Control loop, of any length, is a plastic or stainless steel bead chain (standard). Plastic chain in ivory, grey, or black. Never needs adjusting. Patent pending.
- OPERATOR LOCATION: Right hand standard, left hand available.
- OPTIONAL SPRING-ASSIST BEAD CHAIN CLUTCH: Adjustmentfree system includes spring-assist components to reduce lifting forces required to raise the shade. Manufacturer shall provide estimated torque for shade unit. Spring-assist is recommended on estimated non-spring-assist torque above 6 lb-in; required on shades with an estimated torque higher than 15 lb-in.

COMPONENTS

- ROLLERS: Sizes 1 ½" (38mm) dia. with .065 wall, 2" (51mm) dia. with .080 wall, up to 3.12" (79.23mm) dia. with .095 wall, in steel or extruded aluminum. Roller assembly easily removable without removal of mounting hardware.
- UNIVERSAL MOUNTING BRACKETS: 1018 plated steel stamping. Sizes 1 1/8" (41mm) and 2 1/4" (57mm). Mount to face, ceiling, or jamb. Brackets do not require additional adapters. Powder coated white or black to match selected clutch color.
- **ROLLER IDLER ASSEMBLY:** Fiberglass reinforced polyester thermopolymer (*PBT*), with spring-loaded pin to interlock with mounting bracket.
- FABRIC ATTACHMENT: Fabric connected to the roller tube with LSE (low surface energy) double sided adhesive specifically developed to attach coated textiles to metal.
- **HEM BAR:** Closed Pocket Elliptical Slat: 1" (25mm) aluminum elliptical slat inside of a 1 %" (30mm) heat sealed pocket. Open Pocket Elliptical Slat: 1" (25mm) aluminum elliptical slat with plastic ends inside of a 1 %" (30mm) heat sealed pocket. Flat Exposed Hem Bar: Small: %" x %*" (22x8mm) Large: 1 %" x %*" (38x8mm) aluminum rectangular with plastic end caps. Round Exposed Hem Bar: Small: %" (16mm) Large: 1 %*" (30mm) aluminum with plastic end caps. Exposed hem bars powder coated in black, bronze, ivory, white, or clear anodized.
- ENDCAPS: 1018 steel stamping. 2 sizes: 3 %" x 3 %" (86x98mm) and 4 %" x 4 %" (117x117mm). Complete with adapter roller bracket. Installs to face, ceiling, or jamb. Accepts box covers and fabric guide.
- ENDCAP COVERS: Plastic covers snap onto endcaps. Available in silver, ivory, bronze, black, or white to match fascia.

- FASCIA: "L" cover of extruded aluminum, .060 (1.5mm) wall. Fascia snaps onto endcaps without exposed fasteners. Clear Anodized (standard), black, white, ivory, or bronze powder coat finish available. Custom powder coat colors available. Continuous fascia available with side-by-side units.
- SURFACE HEADBOX: Consists of fascia, "L" shaped back/top cover of extruded aluminum.. Endcaps slide into extrusion without exposed fasteners.
- POCKET HEADBOX: For pocket installation, includes a "U" shaped extruded aluminum back/top/front cover with removable bottom closure panel.

SMALL HEADBOX SIZE: 3 7/16" x 3 15/16" (87x100mm).

- LARGE HEADBOX SIZE: 4 11/16" x 4 11/16" (119x119mm). Some exposed fasteners required.
- TYPE "D" POCKET: Type "D" Shade Pocket, extruded aluminum, for perimeter installation. Accepts FlexShades installed with ceiling brackets. Finished in white paint. 5" x 5 %" x .125" (127x136x3mm) with %" (22mm) tile support lip & removable bottom closure.
- LIGHT GAP REDUCTION HARDWARE: Extruded aluminum. Accepts edges of fabric, prevents light gaps. Interior of channel provides for use of flat head screws. Available with or without lining.
 - "L" ANGLE: ¾" x 1" x 12'3" (1.9x2.5x373cm); 1" x 2¾" x 16' (2.5x7x488cm) or cut to length. "U" CHANNEL: 1" x 2½" x 16' (2.5x6.4x488cm) or cut to length.
 - "H" CHANNEL: 1" x 5" x 16' (2.5x12.7x488cm) or cut to length.
- VINYL "L" ANGLE: 1 ½" x ¾" x 8' (3.81x1.9x243.84cm) stock length only. Installed using adhesive.
- INTERIOR CABLE GUIDE KIT: Includes slat, slat weight, slat endcaps, and cable guide. Slat/hem bar is a %" (16mm) round bar for use in a 1-5%" (41mm) openended hem pocket.

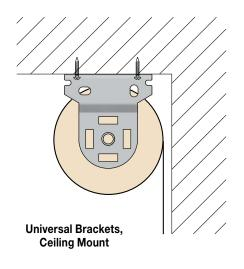
Zytel[®] is a registered trademark of E. I. du Pont de Nemours & Company. DuPont™ is a trademark of E. I. du Pont de Nemours & Company.

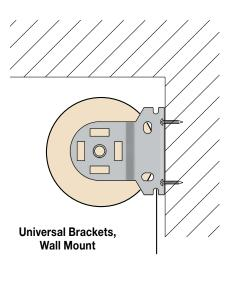
DOWNLOADABLE 3-PART SPECIFICATIONS: available at www.draperinc.com.

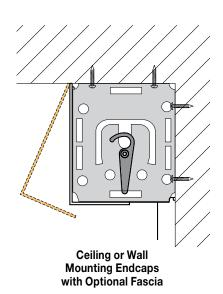
Please note: Dimensions of rollers, operators and hardware at manufacturer's discretion.

Mounting Hardware Selections

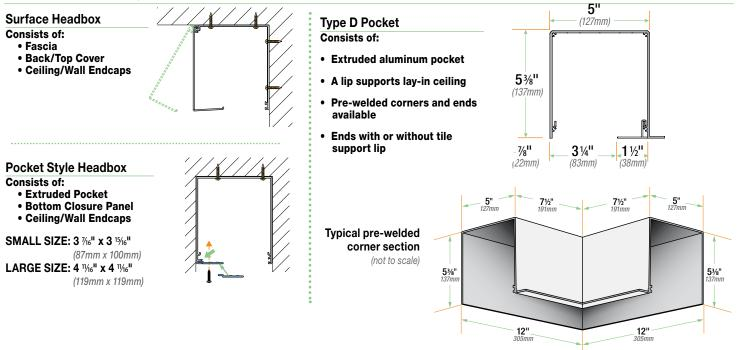
Please Note: Endcaps have the only attachment points for mounting a manual FlexShade. Optional fascia and headbox have a thickness of $\mathcal{W}_{e^{ii}}$ (1.6mm).



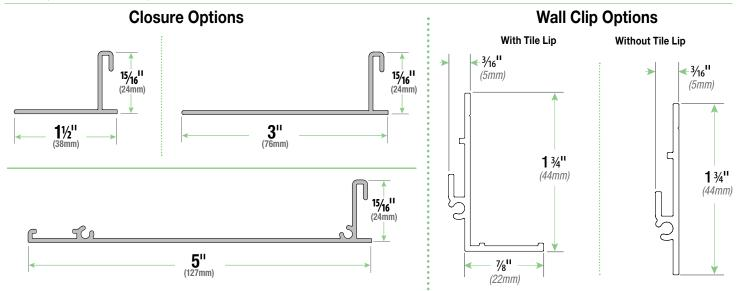




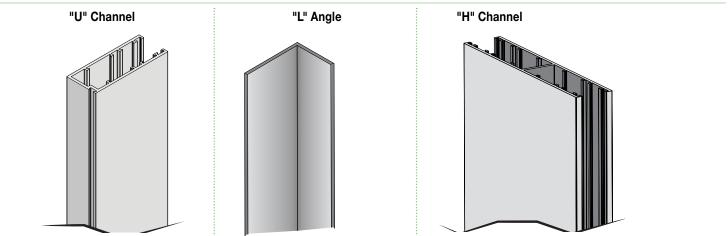
Headbox Installation Options



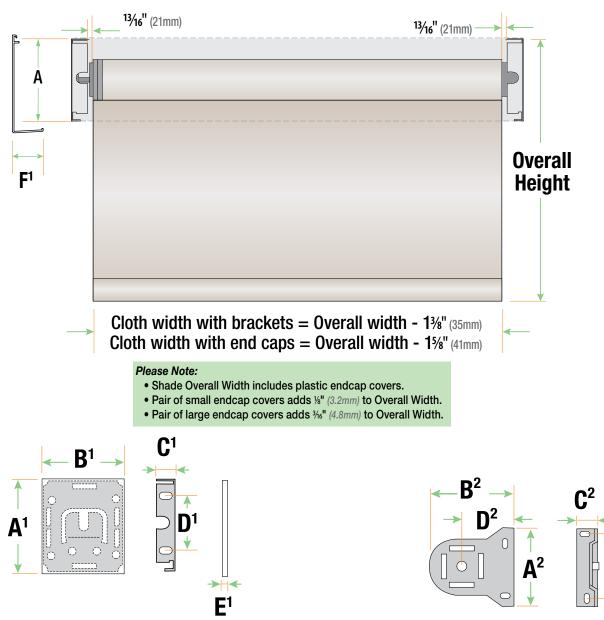
Wall Clip and Closure Options



Light Gap Reduction Hardware



Dimensions



HEADBOX WITH ENDCAPS					END		
	SM	ALL	LARGE				
A¹	3 ¹⁵ ⁄16"	100mm	4 ¹¹ ⁄16"	119mm	A	1	3 7
B¹	3 7/16"	87mm	4 11⁄16"	119mm	В	1	3 ¾
C¹	5⁄8"	16mm	5⁄8"	16mm	С	1	5⁄8
D¹	2"	51mm	3 ¼"	83mm	D	1	2'
E1	¹ ⁄16"	1.6mm	³ ⁄32 ¹¹	2.4mm	E	1	1⁄16
F ¹	1 ¾6"	30mm	1 %16"	40mm	F	1	1 ¾

ENDCAPS WITH FASCIA					
	SMALL		LARGE		
A¹	3 1⁄8"	98mm	4 %"	117mm	
B1	3 %"	86mm	4 %"	117mm	
C¹	5⁄8"	16mm	5⁄8"	16mm	
D¹	2"	51mm	3 ¼"	83mm	
E1	¹ ⁄16"	1.6mm	³ ⁄32 ¹¹	2.4mm	
F ¹	1 3/16"	30mm	1 %16"	40mm	

Shade Overall Width includes plastic endcap covers. Pair of small endcap covers adds 1/8" (3.2mm) to Overall Width. Pair of large endcap covers adds 3/16" (4.8mm) to Overall Width.

Above dimensions based upon 20 lb clutch and 11/2" (38mm) diameter roller.

BRACKETS					
	SMALL		LARGE		
A ²	2 ³⁄16"	56mm	2 ³⁄16"	56 <i>mm</i>	
B ²	2 3⁄8"	60mm	3"	76 <i>mm</i>	
C ²	1 1⁄16"	27mm	1 1⁄16"	27mm	
D ²	1 5⁄8"	41mm	2 ¼"	57mm	
E ²	1 ¼"	32mm	1 ¾"	44mm	
F ²	NA	NA	NA	NA	

Small brackets are supplied with 20 lb clutch. Large bracket optionally available at Draper's discretion. For 24 lb clutch, contact Draper® for dimensions.