# **Exterior Motorized FlexShade®**





Outdoor shading system with smooth, quiet operation and independent control

• •		•

EXT FLEX MON											
Please check all appropriate	selections and attach room sched	ule wi	ith verif	ied di	mens	ions.					
Fabric Series:										1	
·	<u> </u>		_								
Please see <u>Draper® Fabric Options</u> for	or fabric colors and specifications.					nt	رار				
Select Hardware					CA						
Select Headbox Style				H							
☐ Curved ☐ Square											
Select Hardware Finish	2										
☐ Black ☐ Bronze ☐ Iv	vory	4P									
□ White □ Sand □ S	ilver (									SID	E
Select Cable Exit Location						a F				CH	annel
<b>Please Note:</b> For cable exit informat see installation instructions.	ion,			c	1A					OP'	TION
<ul><li>□ None (standard)</li><li>□ Top</li><li>□ Side</li><li>□ Back</li></ul>					Bi						
Select Liner Options											
☐ Headbox	SIDE										
☐ Side Channel											
☐ Hem Bar	OPTION \	4									
□ .140" <i>(3.6mm)</i> □ .310	)" (7.9mm)							Ų			
	25mm) height liner										
☐ Vinyl bulb seal											
Select Guide Type	de Champel			1311							
	de Channel Channel Adaptors (see p.4)										
	□ C073.002 Qty:										
	□ C090.053 Qty:										
	□ C090.054 Qty:										
	□ C104.148 Qty:		CABLE								
		/	(Wall Mou	nt shov	vn)						
		: .									
Select Operator and Controls		AV	ailable S	ızes:							
Select Motor Location (front view)	Select Exterior Control Options		WIDTH	4¹ (122cm)	5' (152cm)	6¹ (183cm)	7' (213cm)	8' (244cm)	9' (274cm)	10' (305cm)	11' (335cm)
☐ Right (standard)	☐ Telis 1 Patio Exterior Remote		2' (61cm)	Ì	, ,				, ,		, ,
☐ Left	☐ Telis 4 Patio Exterior Remote		3' (91cm)								
Select 120V AC Operator	☐ 1 Channel Soliris Patio Remote		4¹ (122cm)								
☐ Sonesse® RTS (standard)	☐ 4 Channel Soliris Patio Remote		5' (152cm)								
☐ Sonesse® 120V Motor	Select Exterior Sensors	토	6¹ (183cm)								
Select Interior Control Options	☐ Ondeis <sup>®</sup> WireFree Rain/Sun Sensor	HEIGH									
□ RTS	☐ Sunis Outdoor WireFree Sun Sensor	Ξ	7' (213cm)								
<ul><li>Wireless Wall Switch</li></ul>	<ul><li>Eolis-RTS Wind Sensor</li></ul>		8' (244cm)								
Decora RTS 1-Channel	☐ Soliris-RTS Wind/Sun Sensor		9' (274cm)								
<ul><li>☐ White (standard)</li><li>☐ Ivory</li></ul>	Please Note:		10' (305cm)								
□ Decora RTS 5 Channel	For more information about operators and controls, see installation instructions.		<b>11'</b> (335cm)								
<ul><li>☐ White (standard)</li><li>☐ Ivory</li></ul>	and controls, see installation instructions.	•	Maximum s	ize will v	ary acco	rding to	fabric se	election.			



Draper, Inc. | 411 S. Pearl St. Spiceland, IN 47385 draperinc.com | 765.987.7999 | 800.238.7999 © 2021 All Rights Reserved | FORM: Ext\_FSMO\_Sub21-R

PROJECT:		_
ARCHITECT:		_
CONTRACTOR:		_
SUPPLIER:		_
DATE:	REVISED:	

### Specifications

#### **EXTERIOR MOTORIZED SHADING**

SYSTEM: Electrically operated, motorized, vertical roll-up, fabric shading system. Assembly includes motor operator, controls, mounting hardware, and other components necessary for complete installation. Exterior Motorized FlexShade® as manufactured by Draper®, Inc.

**ELECTRIC OPERATOR:** Tubular motor concealed inside shade roller tube. **LOCATION:** Right hand: standard; Left hand: as scheduled.

STANDARD MOTOR: Sonesse® Radio
Technology Motor: 110-120V AC, single-phase, 60
Hz, instantly reversible, lifetime lubricated motor
with a built-in radio receiver, equipped with internal
thermal overload protector, electric brake, and preset accessible limit switches. (Compatible with Wireless
Radio Technology Controls.)

**OPTIONAL WIRED MOTOR:** Sonesse® 110-120V AC, single-phase, 60 Hz, instantly reversible, lifetime lubricated, and equipped with internal thermal overload protector, electric brake, and preset accessible limit switches.

ROLLER: 2.364 inch (60 mm) outside diameter (at manufacturer's discretion): aluminum.

ROLLER IDLER ASSEMBLY: Plastic idler end insert into roller will fit over steel pin and rotate on pin with use of sealed bearing. Steel pin connects to bearing mounted to bracket mounted inside the headbox. Systems not using sealed bearings are not acceptable.

## **FABRIC CONNECTION TO ROLLER TUBE:**

Fabric panel is attached with double-sided adhesive (LSE) to the roller tube at the top, and to the hem bar at the bottom.

**HEM BAR:** Weighted aluminum. Optional bottom liners.

**HEADBOX:** Cassette-style extruded aluminum sections. 3 %" x 3 %" (92 mm x 92mm) by length required for shade being provided.

SHAPE: Square, Curved.

FINISH: Silver, black, sand, white, ivory, or bronze powder coat.

**HEM BAR CONTAINMENT:** 

**GUIDE CABLES:** Deck Mount or Wall Mount

OR

SIDE CHANNELS: Extruded aluminum

SIZE: 1%" x 1%" (41 mm x 41mm)

**FINISH:** Silver, black, sand, white, ivory, or bronze powder coat.

#### PATENT INFORMATION:

http://www.draperinc.com/legal/patents

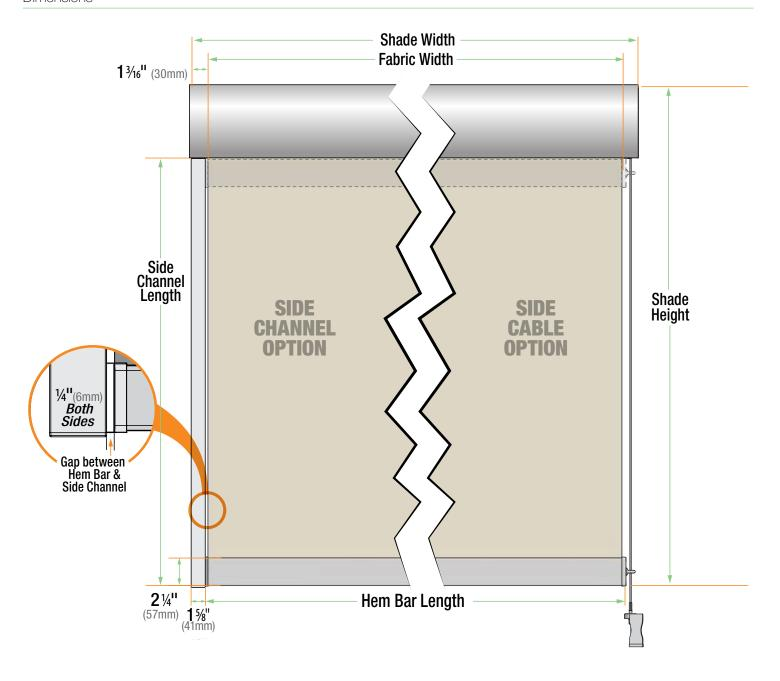
## DOWNLOADABLE 3-PART SPECIFICATIONS:

www.draperinc.com

**Please note:** Dimensions of rollers, operators, and hardware at manufacturer's discretion.

Sonesse® is a registered trademark of Somfy® Systems, Inc.

## Dimensions



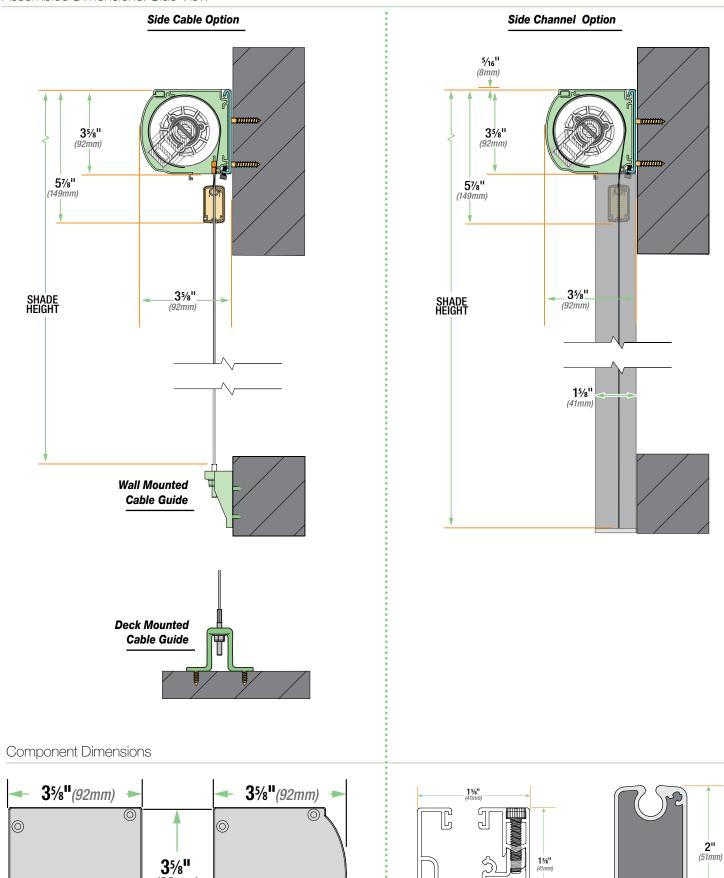
(92mm)

0

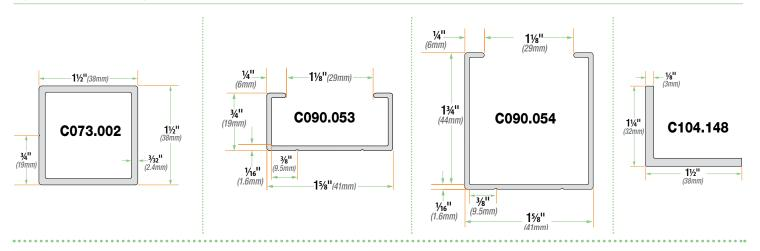
0

**1"** - (25mm)

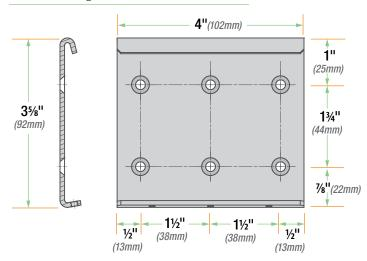
Assembled Dimensions: Side View



Optional Channel Adaptors



## Wall Mounting Bracket



**NOTE:** Mounting brackets attach to surface with #10 Flat Head Screw.

